





## **Features**

- Simple single-room pressure indication for all pressurized spaces
- Sleek and attractive single wall plate
- Multiple installation options
- Simple to install in minutes
- · Visual alarm via red/green light ring
- Configurable audible alarm
- Offset light pipe that can be seen at an angle or down a hallway
- Digital display can be always-on or momentary
- · Is easy, using just 3 buttons
- Analog configuration output provides pressure reading to BMS system
- Works with Setra FLEX to serve rooms with multiple doors
- · Available in White or Black

## Accurate measuring & display

Setra Lite provides a simple, cost-effective, and accurate way to measure and display room differential pressure for spaces that currently require manual verification. For local staff managing an area, Setra Lite has a light ring that is green or red and an optional audible alarm providing clear indication of room conditions. For facility using Setra Lite means the frequency of preventative maintenance walk-by inspections can be reduced because Setra Lite is monitoring the space.

## Setra Lite features

Setra Lite has many features found only in larger, more complex room pressure monitors, including: a bright light ring that can be seen at an angle or down a hallway, a digital display of the pressure value that is always-on or momentary, an alarm delay for door entry, and POS or NEG room mode. The Setra Lite sensor has Setra's accuracy and reliability you know you can trust.

# Simple installation

Setra Lite is about the size of a standard light switch, and just as a simple to install. It fits in a single-gang US electrical box, international 86-box or international round back-box, and is powered by 24VAC or 24VDC. The reference side pressure pickup is integral with the Lite faceplate. An analog output provides the building management system with the pressure signal for any additional trending or alarming needed.

The Setra Lite also integrates seamlessly with the Setra FLEX environmental monitor. Mount Setra Lite at additional doors that enter the space, and use an on-screen badge to display its value.

# **Applications**

- Sterile processing
- Sterile storage
- USP 797 compliance
- Endoscopy
- Bronchoscopy
- Laundry

- Protective patient rooms
- Isolation rooms (All)
- Emergency ICU tents
- Recently Reconfigured spaces
- · Critical & Non-critical ASHRAE-170 spaces
- Replacement of ball/tube through the wall pressure indicators



Pressure indication



Simple green status



Red indicates alarm











# Specifications

### **Physical description**

Dimensions	See Table on next page
Mounting	See Table on next page
Position	See Table on next page
Case	Fire-retardant plastic UL94 V-0
Weight	See Table on next page
Display	Color: RGB, 65K Resolution: 128x160, backlight: LED
Alarm indication	Visual: Red illuminated LED light ring , 11mm standoff from faceplate, viewable at 90° angle from side
Audible	2 secs on 1 sec off, audible from up to 150ft (30m)

#### Performance

Accuracy <sup>1</sup>	±0.5% FS
Non-linearity (BFSL)	±0.44% FS
Hysteresis	±0.10% FS
Non-repeatability	0.05% FS
Span Tolerance	±1% Rdg
Thermal effects <sup>2</sup>	
Zero shift %FS/°F (°C)	±0.033 (±0.06)
Span shift %FS/°F (°C)	±0.033 (±0.06)
Long-term stability	±0.5% FS per year
Overpressure	±1 PSI (15" WC for <0.10" WC FS)
Pressure media	Air or non-conductive, non-explosive gases
Pressure fittings	3/16" barbed fitting

#### **Environmental data**

Operating temp. °F (°C)	32 to 120 (0 to 50)
Storage temp. °F (°C)	-20 to 160 (-30 to 70)
Operating humidity	5 to 95% RH (non-condensing)
Ingress protection (IP) rating	IP54

<sup>&</sup>lt;sup>1</sup>RSS of non-linearity, non-repeatability, and hysteresis

### Display

Light ring	Green, red, yellow, or off
Numeric value	4 digits

#### **Features**

Re-zero	Single press-and-hold to re	zero sensor				
Alarm thresholds	Set numeric threshold in "WC or Pa					
Door delay	Set door alarm delay for 0-999 seconds					
POS or NEG indicator	Set display to show POS, NEG, or off					
Display on/off	Set display to always-on, or momentary press to show pressure value					
Significant digits	1,2, or 3 after decimal point	, POS or NEG				
Light ring	Set LED ring to: 1). steady green, steady 2). Green OFF, and stead 3). always off					
Units	Set units on the display to sho	ow "WC or Pa				

#### **Electrical**

	24 VAC (+/-10%)
Power	24VDC (18-32)
	50-60 HZ
Power draw	2W max, 1W typical
Analog output <sup>3</sup>	Set for 0-5V, 0-10V, or 4-20mA signal
Wire	Stranded unshielded twisted-pair, 18-24 AWG
Terminals	Fixed, non-removable

### **Regulatory compliance**

CE, RoHS

 $<sup>^{\</sup>rm 2}$  Units calibrated at nominal 70°F maximum thermal error computed from this datum

 $<sup>^{\</sup>rm 3}\,{\rm Zero}$  tolerance negated by zero push button



# Ordering information

Example part number: LITE-R25WB-D-W-L-V-O-A-N

		[1]	<u> </u>	E [	] [	[2]			[3]	[4]	[5]		[6]	[7]	[8]	[9]		
[1]		[2]		[3]		[4]		[5]		[6]			[7]			[8]		[9]
Model	Transducer Range Accuracy			Color Ori		Orientation	n Alarm			Mounting Location		Communication		Accessories				
<b>LITE</b> Setra Lite	R25WB	±0.25" WC	D	±0.5% FS	W	White <sup>2</sup>	P	Portrait	V Visual only		<b>0</b> Outside room		e room	Α	Analog	N	No	
	OR5WB	±0.5" WC			В	Black	L	Landscape	∐ <sub>A</sub>	Audio ar		1	Inside	room			_ N	accessories
	001WB	±1" WC								visual							M¹	Quick-
	003WD	0-3" WC																mount kit
	050LB	±50 Pa															D <sup>2</sup>	Dual alert
	100LB	±100 Pa																
	250LB	±250 Pa																
	750LD	0-750 Pa																

# Setra Lite Configurations

	<b>Monitor Only</b>	Dual Alert	Quick Mount Kit
Use Case	Simple permanent monitoring of airflow	Simple permanent monitoring of air flow where status is desired in both spaces	Simple temporary monitoring of airflow
Set Up	<ul> <li>Flush mount install with 2" holesaw or in std single gange box</li> <li>Install 24 VAC/VDC wiring</li> </ul>	Flush mount install with 2" holesaw or in (2) std single gang boxes OR Flush mount install where previous thru wall monitor Apply 24VAC/VDC wiring	<ul> <li>Quick mount on a simple hook or screw</li> <li>Apply 24VAC/VDC via wiring or portable power supply</li> </ul>
Kit Includes	Setra Lite Base Unit - Specified by customer  Pressure Pickup Port (Setra RPS)  Mounting Hardware  Elbow Connectors  250ohm resistor (If wiring inputs for 4-20mA current loops)	Setra Lite Base Unit - Specified by customer  LED alarm indicator 18" pigtail prewired  Pressure Pickup Port (Matching Dual Alert Variant)  18" of rubber connecting tubing  Mounting Hardware  Elbow Connectors  2500hm resistor (If wiring inputs for 4-20mA current loops)	Setra Lite Base Unit - Specified by customer  Pressure Pickup Port (Setra RPS)  Battery Pack  AC Adapter with 6-foot cord  Mounting bracket
Mounting	Single-gang US electrical box, China 86 box, European ba ck box, or equivalent interior dimensions Direct to Wall	Single-gang US electrical box, China 86 box, European back box, or equivalent interior dimensions Direct to wall	Temporary mounting plate with single clearance hole
Mounting Position / Orientation	Can be mounted vertical or horizontal. Re-zero after instal- lation	Can be mounted vertical or horizontal. Re-zero after installation	Mount vertically
Dimensions	3.42" W x 4.88"H x 1.83"D (67 mm x 124 mm x 46.5 mm)	3.42" W x 4.88"H x 1.83"D (67 mm x 124 mm x 46.5 mm)	4"W x 7.5"L x 2.5" Deep (102mm x 190mm x 63mm)
Weight	8 oz (0.5 lbs)	8 oz (0.5 lbs)	11 oz (0.7 lbs)

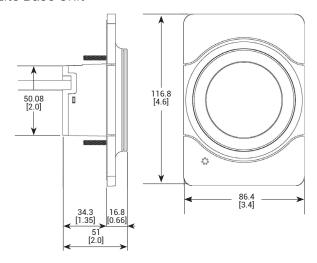
<sup>&</sup>lt;sup>1</sup>Quick-Mount kit only available with portrait orientation

<sup>&</sup>lt;sup>2</sup> Dual Alert only available in white



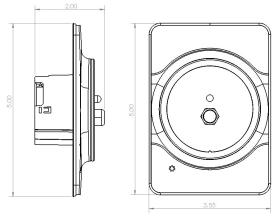
# **Dimensions**

## Setra Lite Base Unit

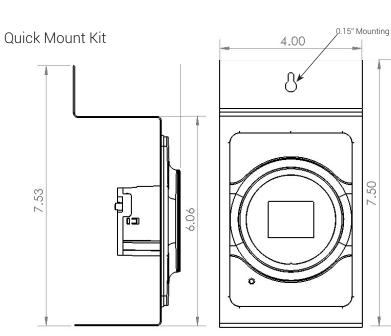





Dual Alert - Room Pressure pick up port







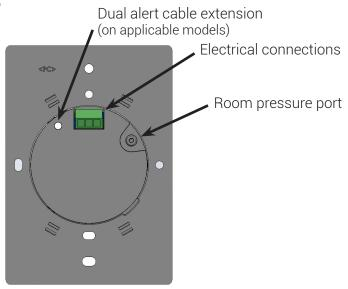


<sup>\*</sup> For details of the standard room pressure pickup port see Setra RPS documentation



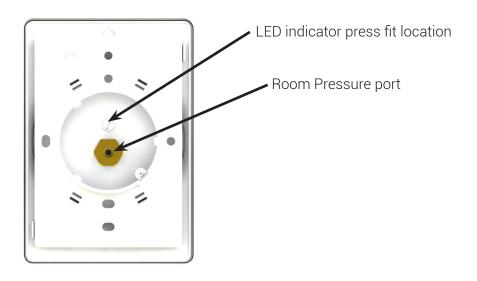
Wiring tubing connections

Setra Lite base unit



Rear view of wiring/ pressure port

Dual alert room pressure pickup port





## Kit Contents – What's in the Box

#### Setra Lite base unit

- Setra Lite Base Unit As specified by customer
- Setra RPS Single Gang Filtered Pressure



#### **Dual Alert**

- Setra Lite Base Unit As specified by customer with 18" LED alarm indicator 18" pigtail pre-wired
- · Matching Dual Alert room pressure pick up port
- 18" of rubber connecting tubing



### Quick Mount Kits

- Setra Lite Base Unit As specified by customer
- Battery Pack
- · AC Adapter with 6-foot cord
- Setra RPS Single Gang Filtered Pressure
- · Pressure Port
- · Mounting bracket

