



Model ASL

High Accuracy Low Differential Pressure Transducer

Features

- 0.25% typical total error band
- · Reduce calibration time
- High accuracy: ±0.07% FS
- · End point method linearity
- · High overpressure capability: >100X range
- · Low thermal error
- Excellent stability: <0.15% FS/YR
- Calibrate using SecureCal[™] calibration key
- · High line pressure capability
- · Unidirectional & bidirectional models

Applications

- · Filter pressure
- Leak detection systems
- · Exhaust pressure
- · Medical instrumentation
- · Part integrity testing
- · Test stands
- · Wind tunnels
- · Industrial high accuracy









Setra's Model ASL is the highest accuracy transducer for measuring low differential pressure in the AccuSenseTM product line. Its $\pm 0.07\%$ FS accuracy is calibrated using the "End Point Method" which improves linearity when compared to competitive transducers, which use the "Best Fit Straight Line Method" of calibration. The ASL's calibration is tamper proof by utilizing a SecureCalTM calibration key which eliminates inadvertent adjustments, while allowing authorized users to adjust the sensor's calibration coefficients for a true sensor calibration. The design of the ASL offers class leading overpressure capability and multiple pressure and electrical fittings to accommodate a wide range of applications.

High accuracy for demanding applications

The Model ASL differential pressure transducer uses a resonant variable capacitance sensor. This sensor is linearized and thermally compensated through a computerized curve fitting algorithm that optimizes the sensor's linearity for maximum accuracy in demanding applications.

Robust design & construction for reliable service

The Model ASL is designed and built to withstand demanding applications. The laser welded sensor construction, designed with positive and negative overpressure stops, enables the sensor to resist overpressure conditions up to 100X in all pressure ranges.

Fast & secure calibration

The Model ASL is ideal for the Test & Measurement industry because it adheres to the stringent accuracy requirements. In order to make adjustments, the ASL utilizes the SecureCal^{\top} calibration key, providing secure calibration. The SecureCal^{\top} provides the ability to calibrate zero and span coefficients through a simple push button and rotary adjustment dial. The SecureCal^{\top} also offers the option to restore factory defaults for fail-safe sensor calibration.



Specifications

Performance data

Internal volumes	Positive Port 0.03 cu. in. Reference Port 0.75 cu. in.
Operable line pressure	Vacuum to 250 PSI max
Maximum volume change at FS	0.002 cu. in.
Long-term stability	<0.15% FS/Year, Typical
Response time to pressure input (From 100% to 10% of pressure range)	<10 ms for Voltage Output <50 ms for Current Output
Line pressure effect	2% FS/100 PSIG
Zero offset position effect	<0.1%/G

Unit factory calibrated in vertical position (pressure port downward)

Physical description

Electrical terminations	6-Conductor Cable, Pigtail 6-Pin Bayonet Connector
Dimensions	See reverse side
Weight	13 oz. (360 g)
Moisture/splash resistance	NEMA 4X (IP65)
Pressure fittings	See ordering information
Case materials	Stainless steel

Pressure media

Clean, dry gases compatible with 300 series stainless steel and 17-4 pH stainless steel.

Approvals

CE, RoHS

Environmental data

Storage temperature °F (°C)	-40 to +185 (-40 to +85)		
Operating temperature ¹ °F (°C)	-40 to +124 (-40 to +85)		
Temperature calibrated °F (°C)	-4 to +140 (-20 to +60)		

Higher or lower limits available (consult factory)

Electrical data

Excitation range	9 to 30VDC (5VDC & 4-20 mA output) 15 to 30VDC (10 VDC output)
Current consumption ²	<23 mA
Miswiring	Reverse Excitation Protection
Warm-up, Environmental	Within ±0.02% FS after 15 min warm-up time
Signal output ranges	0 to 5 VDC, 0 to 10 VDC (4-wire), 4-20mA (2-wire)

Accuracy data	Accuracy code "A"	Accuracy code "C"	
Accuracy	< ±0.07% FS RSS	≤ ±0.1% FS RSS	
Non-linearity, End-point (typ.)	< ±0.03% FS	≤ ± 0.08% FS	
Hysteresis (typ.)	< 0.03% FS	≤ ±0.06% FS	
Non-repeatability (typ.)	< ±0.02% FS	≤ ±0.04% FS	
Span setting tol.	< ±0.1% FS	< ± 0.15% FS	
Zero offset tol. (typ.)	< ±0.1% FS	< ±0.20% FS	
Thermal total error band (-20°C to 60°C)	< ±0.25% FS < ±0.5% FS Max.	< ±0.5% < ±1% Max.	

'RSS: Root Sum Square of endpoint linearity, Hysteresis and Non-repeatability at constant temperature. ²Current consumption: ≥70mA of inrush current for approximately 5ms.

US Patent # 6,789,429

Specifications subject to change without notice.

Overpressure Capability

Pressure Ranges	Burst Pressure ¹	Standard Proof Pressure ² Option Code "00"	High Proof Pressure ² Option Code "01"
0 to 1" WC	175 PSI, 12 Bar	±8 PSI	±25 PSI
0 to 2.5" WC, 5 mBar	200 PSI, 15 Bar	±10 PSI, ±700 mBar	±75 PSI, ±5 Bar
0 to 5" WC, 10 mBar	300 PSI, 20 Bar	±20 PSI, ±1 Bar	±100 PSI, ±7 Bar
0 to 10" WC, 25 mBar	300 PSI, 20 Bar	±30 PSI, ±2 Bar	±150 PSI, ±10 Bar
0 to 30" WC, 1 PSI, 100 mBar	300 PSI, 20 Bar	±50 PSI, ±4 Bar	±150 PSI, ±10 Bar

Burst Pressure: The maximum pressure that may be applied to the positive pressure port without rupturing the diaphragm or reference pressure containment. Proof Pressure: The maximum recoverable pressure that may be applied without charging performance beyond specification: ±0.5% Zero Shift, Typical.



Ordering information

Example part number: ASL1001WB1F2B03A00;

ASL Transducer, ±1" W.C. Pressure Range, 1/8" NPT Female Reference Port, 0 to 5 VDC Output, 3 Foot Cable, <±0.07% FS RSS Accuracy, No Options:



[1]		[2]	or		[2]
Model ASL1 Model ASL	Pressure range ¹ (unidirectional)				re range¹ ectional)
	R25WD ²	0 to 0.25" WC		OR1WB ²	±0.1" WC
	0R5WD	0 to 0.5" WC		R25WB	±0.25" WC
	001WD	0 to 1" WC		0R5WB	±0.5" WC
	002WD	0 to 2" WC		001WB	±1" WC
	2R5WD	0 to 2.5" WC		002WB	±2" WC
	005WD	0 to 5" WC		005WB	±5" WC
	010WD	0 to 10" WC		015WB	±15" WC
	030WD	0 to 30" WC		005MB	±5 mBar
	040WD	0 to 40" WC		010MB	±10 mBar
	005MD	0 to 5 mBar		025MB	±25 mBar
	010MD	0 to 10 mBar		050MB	±50 mBar
	025MD	0 to 25 mBar		001PB	±1 PSID
	050MD	0 to 50 mBar		002PB	±2 PSID
	100MD	0 to 100 mBar		025LB ²	±25 Pa
	001PD	0 to 1 PSID		050LB	±50 Pa
	002PD	0 to 2 PSID		125LB	±125 Pa
	050LD ²	0 to 50 Pa			
	100LD	0 to 100 Pa			

	[3]		
Process/reference port			
1F	1/8" NPT Int./ Barb		
FF	1/8 NPT Int./ 1/8 NPT Int.		
1M	1/8" NPT Ext./ Barb		
J7	7/16-20 SAE Ext./Barb		

[4]		
Output		
2B	0 to 5 VDC	
2C	0 to 10 VDC	
11	4 to 20 mA	

	[9]		
	Elec. termination		
03	3 ft./1 m std. cable		
вз	Std. 6-pin ext. bayonet connect, std. wiring		

	Accuracy		
A	<±0.07% FS RSS		
С	<±0.1% FS RSS		

= =			
	Option		
00	None, standard		
01	High overpressure		
	-		

[7]

Accessories

- (a) See data sheet for more information on Setra's SecureCalTM calibration key.
- (b) 6-pin bayonet connector assembly with strain relief. Order separately: Part No. 600751

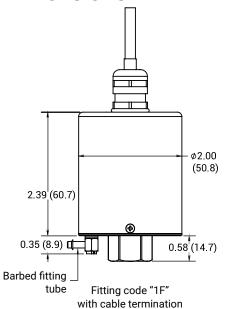


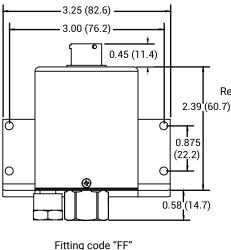


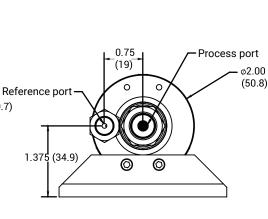
0 to 250 Pa

250LD

Dimensions







Fitting code "FF" with bayonet connector "B3"

inches (mm)

with bayonet connector

 $^{^{\}rm 1}$ Other ranges and engineering units are available (e.g. Pa, kPa). $^{\rm 2}$ Range only available with accuracy code "C".





Setra Systems, Inc. 159 Swanson Road Boxborough, MA 01719

800.257.3872 www.setra.com